Eye to eye communication

Luciano Fadiga^a, Laila Craighero^a, Ovidiu Lungu^b, Aldo Rustichini^b

a: University of Ferrara,b: University of Minnesota

Society for Neuroscience Washington 2005 Supported by NSF and by EC contract `Robot-cub'

The theory

- The intensity of the empathic activity is proportional to the *empathy gain*
- The gain is proportional to the *novelty* of the signal that the observer receives, and to the *affinity* between observer and observed
- Novelty and affinity may move in opposite direction

Empathy Gain

- The empathy gain is the difference between the expected utility of the observer if he can observe the empathic signal and if he cannot.
- The utility only depends on the action of the observer and the state of the observed. This action is not the reproduction of the observed subject's movement.
- For example the action may be better because the observer can better predict the future action of the observed

Basic Elements

- Θ is the set of parameters that describe the observed
- X is the same set as Θ , signals to the observer
- A are the actions available to the observer
- $u: \Theta \times A \rightarrow R$ is the utility of the observer
- $P(\theta, x)$ is the joint probability of θ and x, symmetric and mixtures of independent random variables
- P^1 and P^2 are the marginal probabilties on Θ and X respectively

Empathy Gain

• The empathy gain is:

$$\sum_{x \in X} P^{2}(x) \left(\max_{a \in A} \sum_{\theta \in \Theta} P(\theta \mid x) u(\theta, a) - \max_{a \in A} \sum_{\theta \in \Theta} P^{1}(\theta) u(\theta, a) \right)$$

 When A is the set of probabilities on ⊖, and the utility is the log, the Empathy gain the relative entropy of P(· | x) with respect to P.

Affinity and Novelty

For the log utility:

• The *affinity* at x is

$$\sum_{\theta} P(\theta \mid x) \log P(x \mid \theta)$$

- The *novelty* is $\log P^2(x)$
- Theorem The empathy gain is the sum of novelty and affinity

The experiment

• Analyze brain activity when two subjects are exchanging gazes, in different conditions

Hypothesis

- When a subject observes another one, an effort is automatically made to understand the intention of the other
- This process is a based on an empathic reproduction
- The intensity of the activation is proportional to the value of the information that can be derived from it

Prediction on the areas

- Superior Temporal Sulcus (STS) provides a visual description of the observed action
- BA44-45 code the goal of the action
- Insula, which connects both centers above to the limbic system, decodes the emotional implications of the action representation

Hypotheses

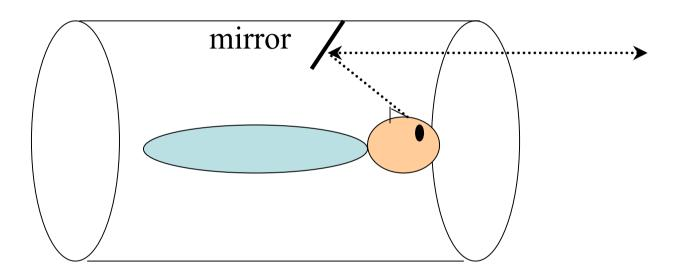
The interaction will activate areas involved in communication and empathy

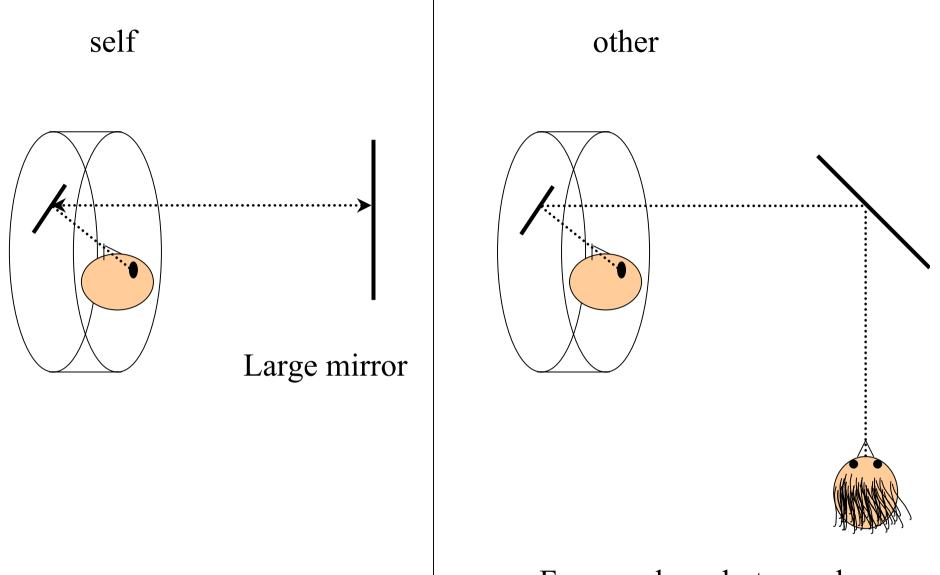
Candidate regions:

- BA44, BA45 (corresponding to Monkey's F5),
- Insula
- STS
- Ant. Cingulate
- BA6

BUT: how does the activation differ in different conditions?

Experimental Design





Face, real or photograph

Experimental design

- The subject goes through different stages, interrupted by breaks
- In each stage he looks at the experimenter, or is looked at, or he is looking at a fixed picture, or is looking at himself.
- 21 subjects, 3T MRI scanner (Siemens, at CMRR, Minneapolis)

Conditions

Each condition is described by a pair:

(What the **subject** does, what the **experimenter** does)

For example (Look, Not Look) (Subject, Experimenter)

describes the condition in which

- The subject is looking into the eye of the experimenter, and
- The experimenter is not looking back

Five Conditions

- Look, Look (L,L)
- Look, Not Look (L,NL)
- Not Look, Look (NL,L)
- Look at yourself (LYS)
- Look at a fix picture (LFP)
- Eyes Closed Break

Hypotheses

- The activation will be stronger when communication is either active of possible for the observing subject, and the information is new.
- Strong activation in (L, L)
- The activation will be *smaller* when the other is not watching (L,NL)
- The activation will be *smaller* when the other is.. yourself (LYS)
- What when the subject is not watching, but the other is? (NL,L)

Look Look – Look at Fixed Picture

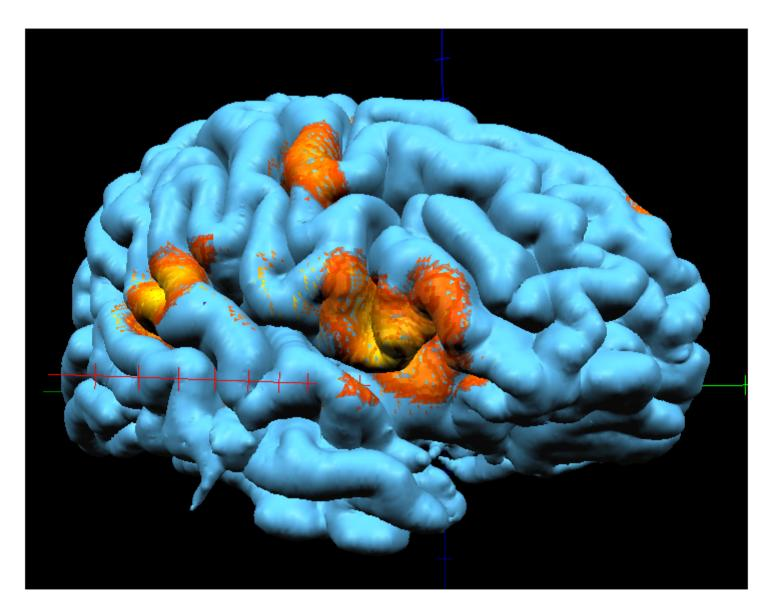
In LFP no communication possible, although the visual stimuli are similar.

Look, Look - Look Fix Picture

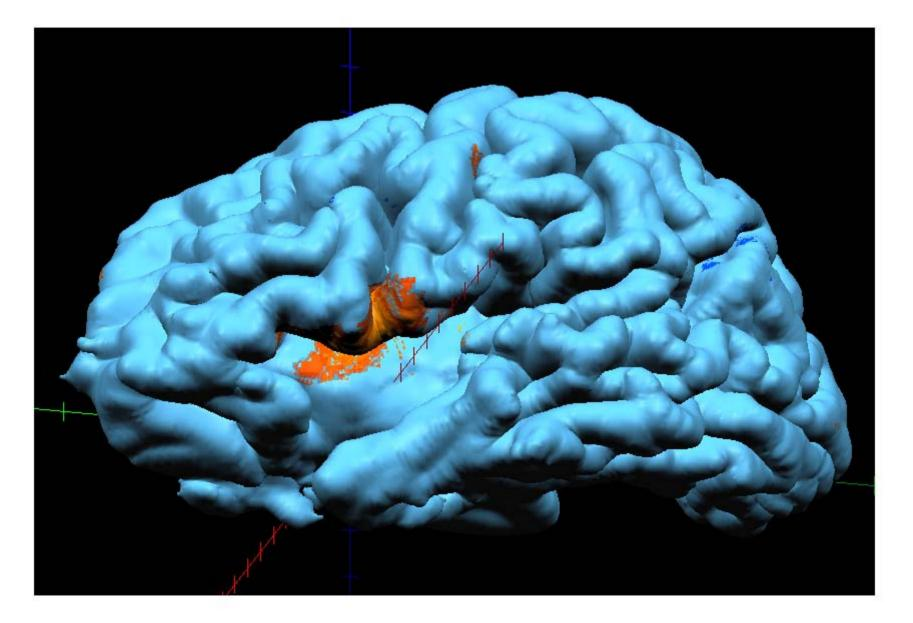
Three main clusters

- Right BA44
- Bilateral Insula
- BA6 and Cingulate Gyrus

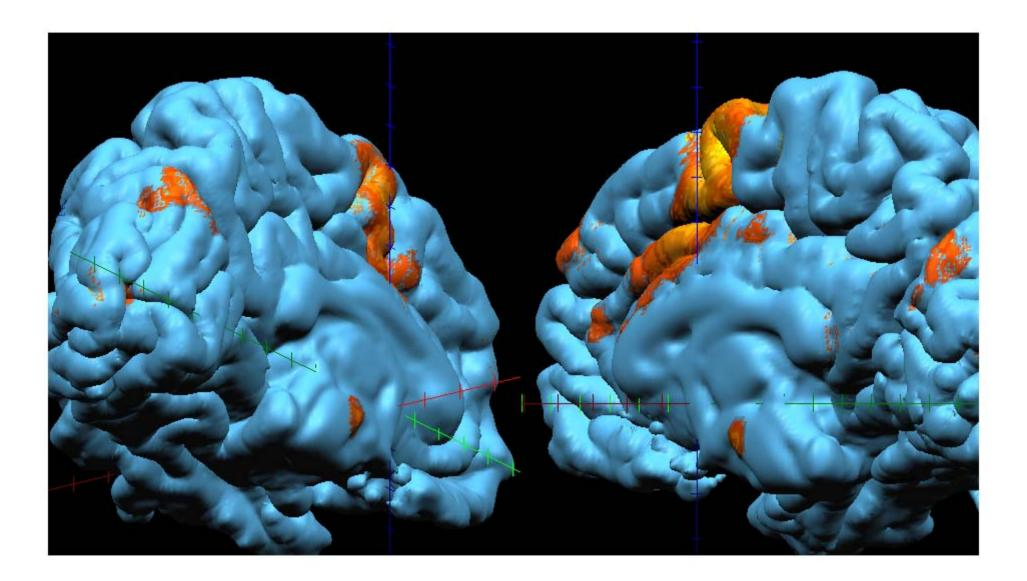
L,L-LFP, FDR=0.02, p=0.0008



LL-LFP, FDR=0.02, p=0.0008

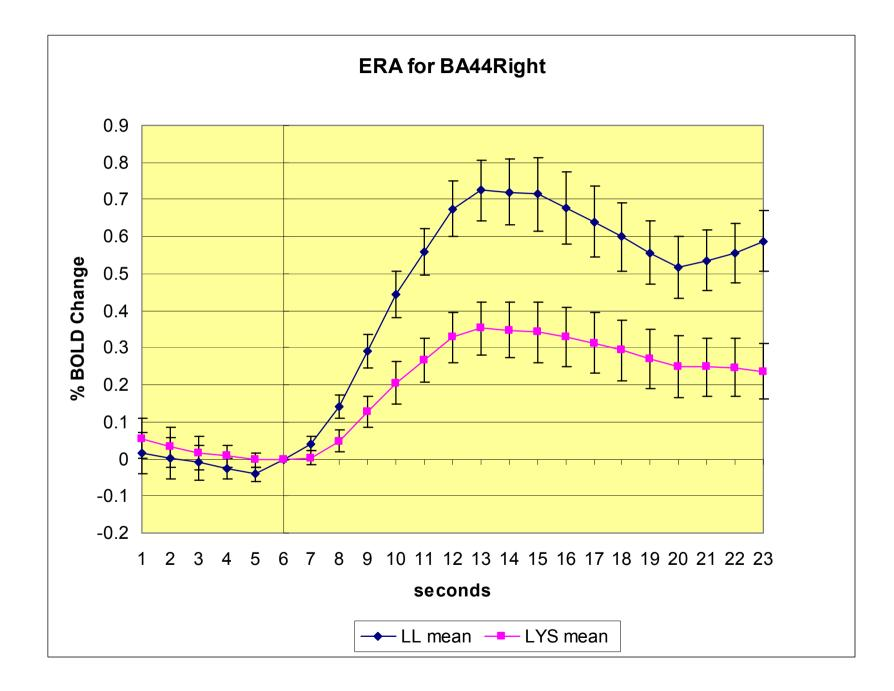


LL-LFP, FDR=0.02, p=0.0008

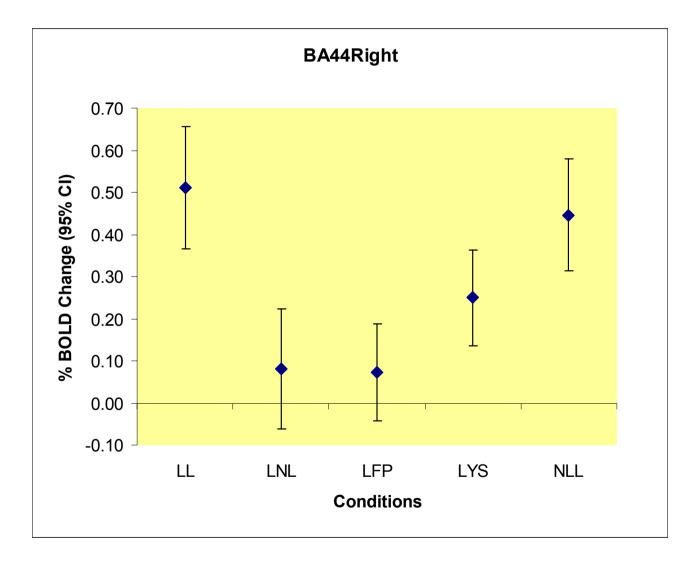


Look Look – Look Your Self

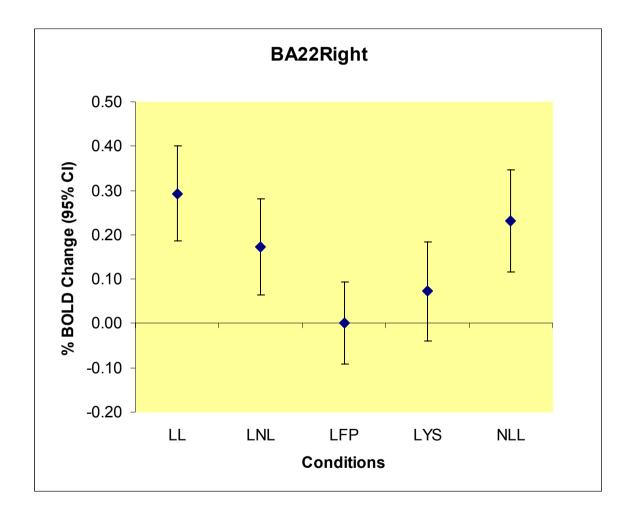
The informational value of LL is higher than LYS, so BA44 activated less in LYS



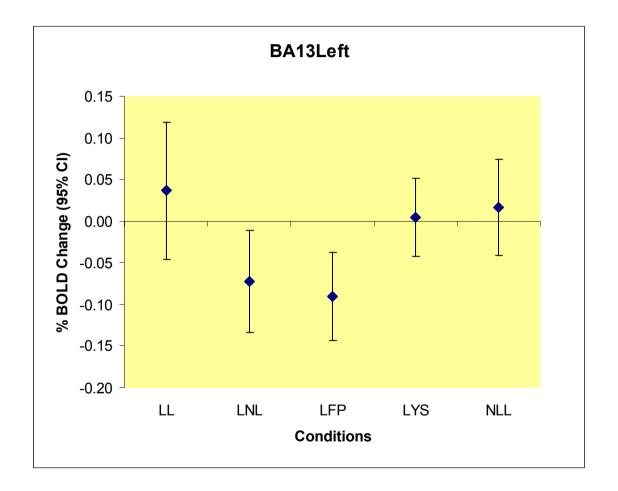
BA44 in the different conditions



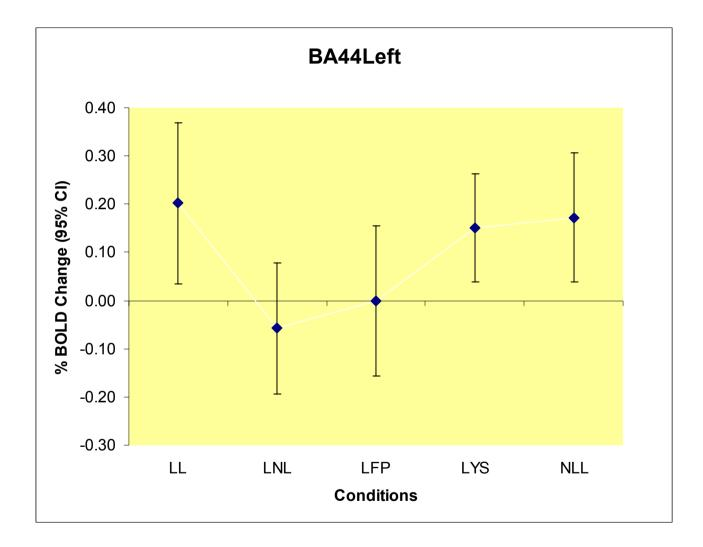
STS activation in different conditions

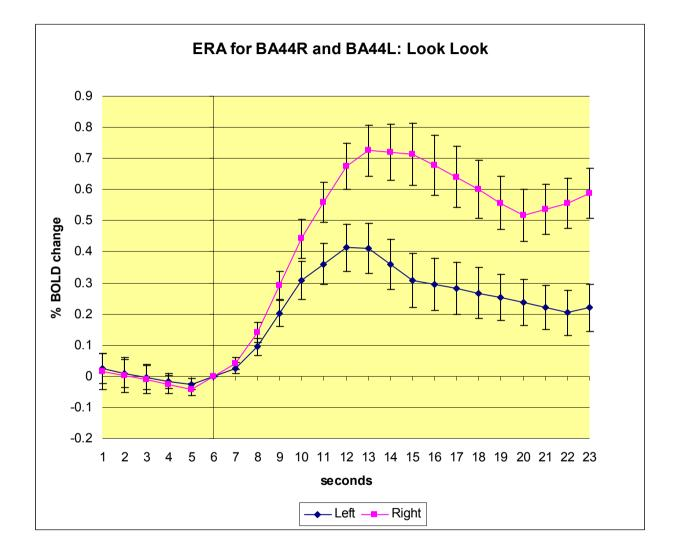


Insula



Is the Left BA44 (Broca's Area) active?





Conclusions

- The interaction activates areas involved in communication and empathy (BA44, CG, Insula).
- The activation is stronger when communication is active or possible for the observing subject.

In particular:

- The activation is smaller when the other is not watching
- The activation is smaller when the other is yourself
- The activation is stronger when the subject is not watching and the other is, then in the symmetric situation.